A Comparison of Challenges faced by Palliative Medicine with Heart Failure and Cancer Patients

Palliative Care ECHO Presentation

Presenters:

Richa Goel, MD

Hospice & Palliative Medicine Fellow

Natalie Simon

M2 at EVMS



Heart Failure (HF) Introduction

- Chronic, progressive disease that affects more than 6 million American adults^{1,2}
- Prevalence projected to increase 46% from 2012 to 2030, which will affect more than 8 million American adults³
- HF patients increasingly face greater symptom burden, as advances in HF therapies prolong survival⁴
- HF patients typically experience a diverse array of distressing symptoms, which are associated with depression and decrease in QOL^{4,5}

Palliative Care (PC) Introduction

- Interventions focused on reducing suffering and improving the QOL of patients and their families
- Associated with improvements in QOL, symptom burden, and depression in HF patients⁷⁻¹⁰
- Appropriate for any patient in the advanced stages of illness, including patients with HF

PC in HF Patients

- Increased symptom burden in HF patient comparable to the number of symptoms reported by terminal cancer patients in PC populations
- PC approaches that are often utilized in cancer patients also recommended for HF patients for improving quality of life and reducing pain
- **BUT**, utilization of PC for HF patients continues to be underutilized¹¹⁻¹⁴

Challenges to the Implementation of PC in HF Patients

- PC evidence base not as robust as it is in oncology
- Limited number of studies examining which PC interventions are effective in HF
- Most funding for PC research is focused on oncology
- Most traditional models for PC designed for cancer patients with strong basis on prognostication
 - Prognostication in end-stage HF difficult due to variable trajectory
- Need for PC in the outpatient setting for patients with HF, as most is provided in the hospital setting

Case presentation: Heart Failure Patient

- Ms. G
- 56 yo woman with PMH of NICM (EF 20) s/p LVAD in 2017
- Not a candidate for heart transplant due to history of pulmonary sarcoidosis
- PMH: Stage D HF, CKD III, chronic driveline infection on meropenem, pulmonary sarcoidosis, HLD, hyperthyroidism, DM2, iron deficiency anemia
- On warfarin
- Follows up with Sentara's Palliative Medicine Clinic alongside the Advanced Heart Failure Clinic

Social History

- Avoids public places as she's embarrassed by her LVAD alarm going off frequently
- Recurrent low blood pressure
- Primary caretaker of 7 yo grandson
- Daughter passed away by drug overdose
- QoL: taking care of her grandson and supervising him while playing sports
 - She cannot participate due to fatigue
- 2 sons in their late 30s who refuse to talk to her regarding her medical condition as it is too difficult
- Sister is mPOA and attends most appointments
- Understands time is limited with her condition but she wants to live with her grandson
- She has had multiple code discussions before

Snapshot of most recent encounters

She was admitted on 9/4/2018 with low flow alarms due to nausea and vomiting hypovolemia. She had continued drainage from her driveline. Culture grew S marcessans. Ciprofloxacin was added to doxycycline

She was admitted on 9/21/2018 with subtherapeutic anticoagulation and hypoglycemia.

She was admitted on 1/15/2019 with low flow alarms. She was found to be significantly hypertensive due to noncompliance. Glucose was in excess of 600. Low flow alarms were presumed due to hypertension and volume depletion due to osmotic diuresis.

Her medical regimen was restored. Diabetes was controlled. Flows improved and she was discharged on 1/18/2019.

Prednisone weaned to 2.5mg daily on 4/1/19.

Hospitalized 9/5/19-9/9/19 for acute on chronic DL infection (+serratia marcescens) and uncontrolled hypertension w/ recurrent low flow, and uncontrolled DM. She was d/c'd on IV rocpehin x 1 week. She was in ED on 9/16/19 for AKI, scr 1.6 and loss of IV.

Seen in ID clini on 9/18/19, was switched from IV ceftriaxone (d/t malfunctioning midline) to cefuroxime 500mg BID x 7 days. She was to also switch to cutimed sorbact for her dressing changes.

She was admitted on 10/10/2020 with hypovolemia and low flow alarms. MAP was high. Blood pressure was controlled.

She was admitted on 2/5/2021 with volume overload. She was treated with intravenous furosemide. Hydralazine was discontinued and she was discharged on a higher dose of diuretic.

She was admitted on 6/10/2021 with cough and right middle lobe pneumonia.

She was admitted on 9/29/2021 with dehydration and low flow alarms.

She was admitted on 10/18/2021 with PICC line complication. She underwent placement of a tunneled central line.

She was admitted on 12/27/2021 with low flow alarms, nausea, vomiting, abdominal pain and anorexia. Symptoms resolved without specific treatment.

Case presentation: Oncology Patient

- Mr. L
- 60yo man with PMH of astrocytoma, HTN, HLD
- has had falls, seizures, speech issues, and weakness due to tumor progression
- Does not have capacity, unable to communicate
- unmarried, no children, lives with beloved dog at home
- prior to illness was a high functioning accountant, volunteer at Church
- family conference with brother and friend who are in agreement to focus on patient's comfort
- Palliative medicine is able to assist with symptom management
- Admitted to hospice where he dies 5 days later

Snapshot of recent encounters

- last hospitalization was ~6 months ago
 - presented to ED for visual hallucinations
 - s/p craniotomy where he was discharged to Rehab
 - noted to be aggressive to others and felt like he was a burden
- followed up with his outpatient neurosurgery and radiation oncology appointments

Trajectory of Decline

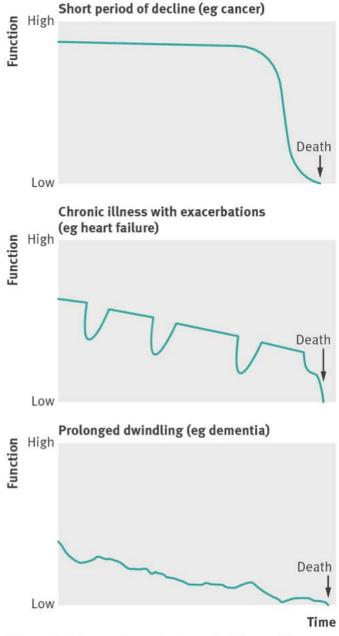


Fig 1 Trajectories of chronic illness12

Source: Creutzfeldt et al. 16

PC and Symptom Management

- Clear distinction between curative therapies and palliative therapies for oncology patients in PC (e.g., chemotherapy)
 - Different for patients with HF...
 - Therapies considered "curative" may also be essential to maximizing palliation and promoting QOL (e.g., inotropes)

Table 1. Differences Between the Traditional Model of Palliative Care That Was Developed for Oncology Patients vs. the Optimal Model of Palliative Care for Patients With Advanced Heart Failure

	Traditional Model for Oncology/Hospice	Optimal Model for Advanced Heart Failure
Timing of Referral		When patient develops NYHA Class III or IV symptoms or ACC/AHA Stage D disease
Prognosis and Disease Trajectory	with 6-month prognosis, regardless of cancer	Prognosis with advanced heart failure can be quite variable, with many patients living beyond one year and illness trajectory marked by exacerbations and remissions
Care Settings	 Palliative care clinic Palliative home care Inpatient palliative care consults 	Palliative care clinic, home care, and inpatient palliative care consults, as well as palliative care in skilled nursing facilities since many patients lose functional decline early and lose the ability to live at home Hospice care when patients decide to forego readmission; many patients live for longer than 6 months on hospice and need to be recertified
Medications and Therapies		Many therapies are continued throughout the course of illness as they continue to impact quality of life even if they no longer impact quantity of life
Role of Caregiver Burden and Psychosocial Stressors	life, and caregiver and psychosocial support is often provided as a part of the hospice benefit	Patients require more caregiver support for a longer period of time due to early loss of functional status and inability to continue working, often well before patients and caregivers can benefit from the support provided by the hospice benefit Psychosocial support must be outside of the standard benefit structure in the form of innovative community-based programs funded by payers and providers

Source: American College of Cardiology¹⁵

Table 3. Unanswered Research Questions in the Field of Palliative Care for Patients With Heart Failure

Components of Palliative Care Interventions for HF	Symptom Management for Patients With HF	Communication and Advance Care Planning
 What interventions should be a 	 Which symptoms are most 	 What is the optimal timing of advance care
part of palliative care for HF (i.e.,	prominent for patients with HF	planning for patients with HF?
improved communication,	 Symptoms directly related to 	 What are barriers to effective provider-
psychosocial and spiritual support,	HF (i.e., fatigue, dyspnea)	patient conversations about goals of care and
advance care planning, symptom	that are refractory to	advance care planning?
management, care coordination)	standard HF therapies	 How effective is communication training for
 How do we assess impact of these 	 Symptoms related to co- 	cardiologists in ensuring that the care HF
interventions?	morbid conditions (i.e., pain	patients receive is in alignment with their
 What are the appropriate outcome 	from osteoarthritis or	goals and values?
measures to use in the assessment	diabetic neuropathy, anxiety	
of above?	and depression)	
	 What are effective methods for 	
	managing these symptoms?	

Table 2: Indication for Referral to Palliative Care for Patients With Heart Failure

Symptoms

- NYHA class III/IV symptoms
- Frequent heart failure readmissions
- Recurrent ICD shocks
- Refractory angina
- Anxiety or depression adversely affecting patient's quality of life or ability to best manage illness

Milestones

- Referral
- VAD
- Transplant
- TAVR
- Home inotropic therapy

Caregiver distress

ICD = implantable cardioverter defibrillator; NYHA = New York Heart Association; TAVR = transcatheter aortic valve replacement; VAD = ventricular assist device

Source: American College of Cardiology¹⁵

Hospice Eligibility for Heart Failure Patients

What is terminal disease?

Patients are considered to be in the terminal stage of cardiac disease if they meet the criteria below. Criteria 1 and 2 MUST be present; factors from 3 lend supporting documentation, but are not required.

1. At the time of initial certification or recertification for hospice:

- Patient is already optimally treated with diuretics and vasodilators, which may
 include Angiotensin-converting enzyme (ACE) inhibitors or the combination of
 hydralazine and nitrates. If side effects, such as hypotension or hyperkalemia,
 prohibit the use of ACE inhibitors or the combination of hydralazine and
 nitrates, this must be documented in the medical records;
- OR
- Patients having angina pectoris, at rest, resistant to standard nitrate therapy and are either not candidates or decline invasive procedures.

And

- 2. The patient has significant symptoms of recurrent congestive heart failure (CHF) at rest, and is classified as a New York Heart Association (NYHA) Class
 - · Unable to carry on any physical activity without symptoms;
 - Symptoms are present even at rest;
 - · If any physical activity is undertaken, symptoms are increased.
- 3. Documentation of the following factors may provide additional support for determining prognosis in end stage heart disease:
 - · Treatment resistant symptomatic supraventricular or ventricular arrhythmias;
 - · History of cardiac arrest or resuscitation;
 - · History of unexplained syncope;
 - · Brain embolism of cardiac origin;
 - · Concomitant HIV disease:
 - . Documentation of ejection fraction of 20% or less (only if available)

If a patient meets the medical criteria above, they are by definition eligible to receive hospice services.

Utilization of Hospice

 Compared with patients with cancer, patients dying of refractory HF in the United States are also less likely to be receive hospice services and are more likely to die in the hospital.¹⁷

HF Patients - Approaches to Treating

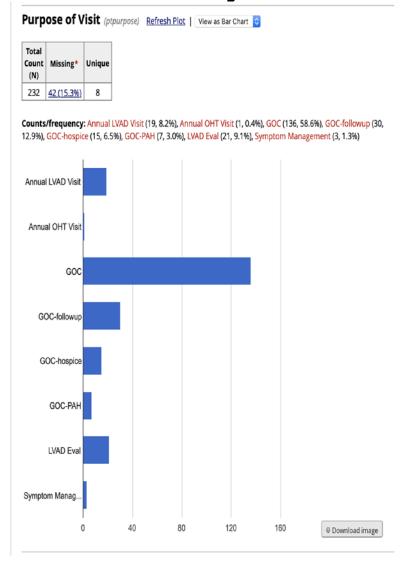
- EVMS Fellows Clinic
 - Establishing relationships early on
 - Limitations on symptom management
- Resources
 - I.e. Promedica (formerly known as Heartland) Hospice
 - Admission to hospice
 - Decline in function, cognition, sleeping more, eating less
 - Less focus on weight loss as most patients will have weight gain due to fluid retention
 - Allow for both Milrinone and dobutamine drip for symptom management
 - Currently not many hospices that will take dual inotropes
 - Pick up copays for expensive medications
 - Specialized training with nursing and with select patients
 - Connected well within Sentara's ICU & heart clinic
- Research Project

Study Aims

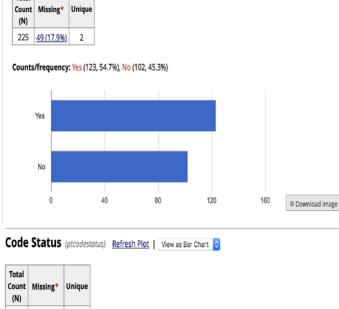
Assess the characteristics, referral patterns, utilization of palliative care interventions, symptom burden, functionality, and spiritual well-being of heart failure patients compared to cancer patients who are referred to a community-based palliative care center

Data points to be collected: demographics, physician specialty referral, purpose of visit, zip code, income level, education, marriage status, primary health insurance status, diagnosis, number of hospitalizations within 6 months prior to first PC visit, length of time between first consult and death, Palliative Performance Scale, ACP completed, ACP available, code status, changes in goals of care, hospice utilization, pain management, ESAS, ADLs, FACIT-Sp-12, Caregiver Self-Assessment, Distress Thermometer

Current Project at Sentara Norfolk General

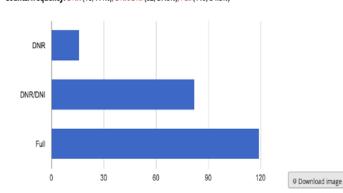








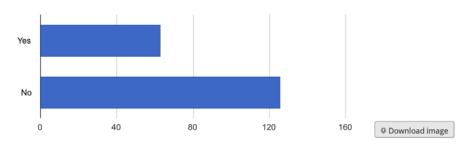
Counts/frequency: DNR (16, 7.4%), DNR/DNI (82, 37.8%), Full (119, 54.8%)





Total Count (N)	Missing*	Unique	
189	<u>85 (31.0%)</u>	2	

Counts/frequency: Yes (63, 33.3%), No (126, 66.7%)





Discussion

- Common thread among providers?
- Provider's stance on patient advocacy and perspectives
- Ideas for the future?



Thank you!

Resources

- 1. Virani SS, Alonso A, Benjamin EJ, et al. Heart Disease and Stroke Statistics-2020 Update: A Report From the American Heart Association. Circulation. 2020;141(9):e139-e596. doi:10.1161/CIR.000000000000757
- 2. Liu L, Eisen HJ. Epidemiology of heart failure and scope of the problem. Cardiol Clin. 2014;32(1):1-vii. doi:10.1016/j.ccl.2013.09.009
- 3. Heidenreich PA, Albert NM, Allen LA, et al. Forecasting the impact of heart failure in the United States: a policy statement from the American Heart Association. Circ Heart Fail. 2013;6(3):606-619. doi:10.1161/HHF.0b013e318291329a
- 4. Bekelman DB, Havranek EP, Becker DM, et al. Symptoms, depression, and quality of life in patients with heart failure. J Card Fail. 2007;13(8):643-648. doi:10.1016/j.cardfail.2007.05.005
- 5. Bekelman DB, Rumsfeld JS, Havranek EP, et al. Symptom burden, depression, and spiritual well-being: a comparison of heart failure and advanced cancer patients. J Gen Intern Med. 2009;24(5):592-598. doi:10.1007/s11606-009-0931-y
- 6. Morrison RS, Meier DE. Clinical practice. Palliative care. N Engl J Med. 2004;350(25):2582-2590. doi:10.1056/NEJMcp035232
- 7. Rogers JG, Patel CB, Mentz RJ, et al. Palliative Care in Heart Failure: The PAL-HF Randomized, Controlled Clinical Trial. J Am Coll Cardiol. 2017;70(3):331-341. doi:10.1016/j.jacc.2017.05.030
- 8. Sidebottom AC, Jorgenson A, Richards H, Kirven J, Sillah A. Inpatient palliative care for patients with acute heart failure: outcomes from a randomized trial. J Palliat Med. 2015;18(2):134-142. doi:10.1089/jpm.2014.0192
- 9. Bakitas M, Dionne-Odom JN, Pamboukian SV, et al. Engaging patients and families to create a feasible clinical trial integrating palliative and heart failure care: results of the ENABLE CHF-PC pilot clinical trial. BMC Palliat Care. 2017;16(1):45. Published 2017 Aug 31. doi:10.1186/s12904-017-0226-8

 10. Kavalieratos D, Corbelli J, Zhang D, et al. Association Between Palliative Care and Patient and Caregiver Outcomes: A Systematic Review and Meta-analysis. JAMA. 2016;316(20):2104-2114. doi:10.1001/jama.2016.16840
- 11. Dionne-Odom JN, Kono A, Frost J, et al. Translating and testing the ENABLE: CHF-PC concurrent palliative care model for older adults with heart failure and their family caregivers. J Palliat Med. 2014;17(9):995-1004. doi:10.1089/jpm.2013.0680
- 12. Kavalieratos D, Kamal AH, Abernethy AP, et al. Comparing unmet needs between community-based palliative care patients with heart failure and patients with cancer. J Palliat Med. 2014;17(4):475-481. doi:10.1089/jpm.2013.0526
- 13. Greener DT, Quill T, Amir O, Szydlowski J, Gramling RE. Palliative care referral among patients hospitalized with advanced heart failure. J Palliat Med. 2014;17(10):1115-1120. doi:10.1089/jpm.2013.0658
- 14. Gadoud A, Kane E, Macleod U, Ansell P, Oliver S, Johnson M. Palliative care among heart failure patients in primary care: a comparison to cancer patients using English family practice data. PLoS One. 2014;9(11):e113188. Published 2014 Nov 25. doi:10.1371/journal.pone.0113188
- 15. Palliative Care for Patients With Heart Failure. American College of Cardiology. Published February 11, 2016. Accessed February 5, 2022. https://www.acc.org/latest-in-cardiology/articles/2016/02/11/08/02/palliative-care-for-patients-with-heart-failure
- 16. Creutzfeldt CJ, Longstreth WT, Holloway RG. Predicting decline and survival in severe acute brain injury: the fourth trajectory. BMJ. 2015;351:h3904. Published 2015 Aug 6. doi:10.1136/bmj.h3904
- 17. Liu AY, O'Riordan DL, Marks AK, Bischoff KE, Pantilat SZ. A Comparison of Hospitalized Patients With Heart Failure and Cancer Referred to Palliative Care. JAMA Netw Open. 2020;3(2):e200020. Published 2020 Feb 5. doi:10.1001/jamanetworkopen.2020.0020